

# 3D CELL EXPLORER FLUO SLIDE REFERENCE SAMPLE

- GATTA-Cells 4C Technical features
- GATTA-Cells 4C Preview
- Imaging and maintenance best practices



## **GATTA-CELLS 4C TECHNICAL FEATURES**

#### **Technical features**

Туре	GATTA-Cells 4C
Cell type	Cos-7
Labelled compartment and available fluorophores	Nucleus: DAPI Mitochondria: Anti- Tom20 with Oregon Green 488 Microtubules: Anti- Tubulin with TMR Actin: SiR
Embedding media	ProLong Diamond 1.47 RI

### Why this sample?

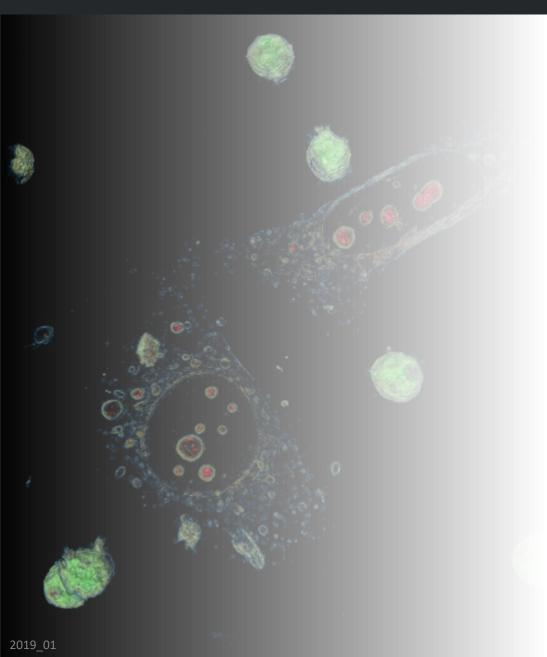
- ✓ Easy to transport and maintain
- High photo stability with shelf lifes of at least 6 months
- ✓ High performance during demo for Refractive Index
   (RI) and all four fluorescence channels
- ✓ Fundamental cellular features displayed (i.e. Nuclei, Mitochondria, Membranes)
- Recognized as standard on the market to assess fluorescent microscopes
- ✓ Perfect as positive ctrl during fluo acquisitions

More info: <a href="http://www.gattaquant.com/files/GATTA-Cells-EN-06-09-2018.pdf">http://www.gattaquant.com/files/GATTA-Cells-EN-06-09-2018.pdf</a>

Buy here: <a href="http://www.gattaquant.com/products/gatta-cells.html">http://www.gattaquant.com/products/gatta-cells.html</a>





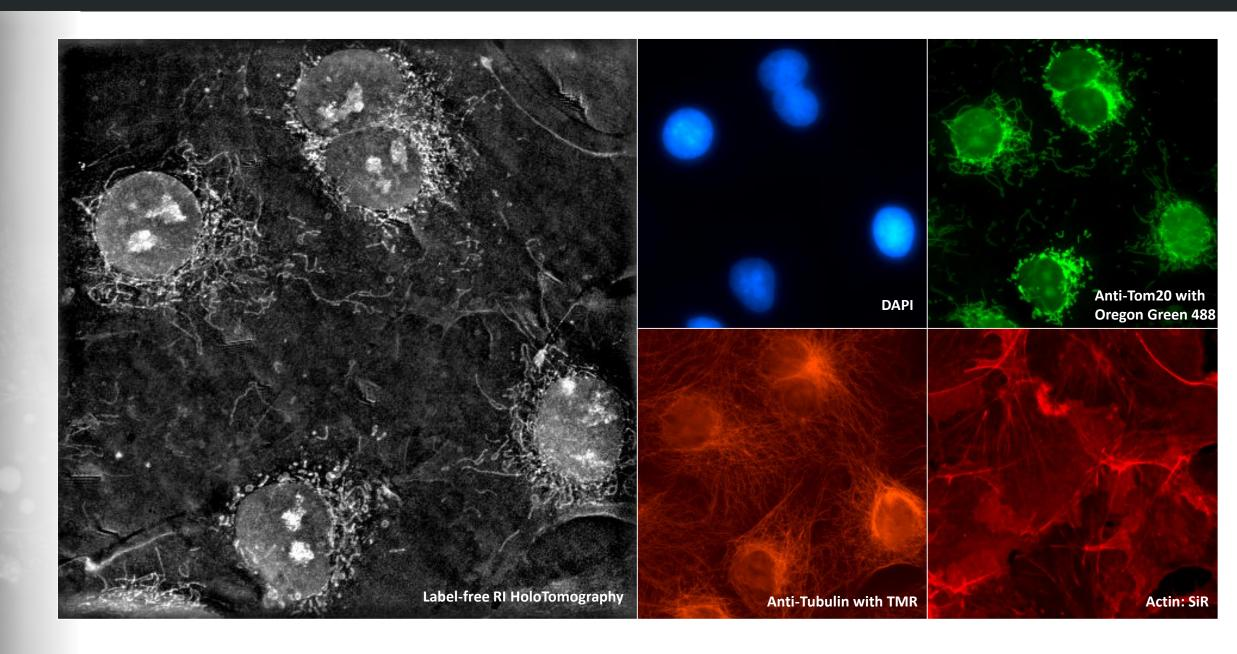


# 3D CELL EXPLORER FLUO SLIDE REFERENCE SAMPLE

- GATTA-Cells 4C Technical features
- GATTA-Cells 4C Preview
- Imaging and maintenance best practices

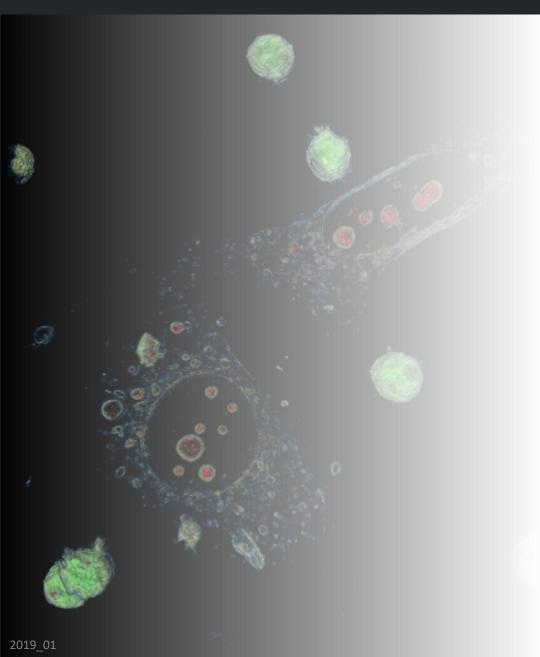


## GATTA-Cells 4C PREVIEW










# 3D CELL EXPLORER FLUO SLIDE REFERENCE SAMPLE

- GATTA-Cells 4C Technical features
- GATTA-Cells 4C Preview
- Imaging and maintenance best practices



## IMAGING AND MAINTENANCE BEST PRACTICES

### **IMAGING CONDITIONS**



- ✓ Image the slide face up as displayed on the photo
- Minimize the exposure to room light: do acquisitions turning of room light and in case protect microscope with a opaque cover
- Optimize LED intensity and exposure time to preserve fluorophores lifetime

### **STORAGE**



- ✓ Storage at +4 °C (fridge)
- Avoid thermal and mechanical shocks
- ✓ Clean gently both side with >75% ethanol and lens cleaning tissues
- ✓ Store in a dark place, during travels protect with tinfoil